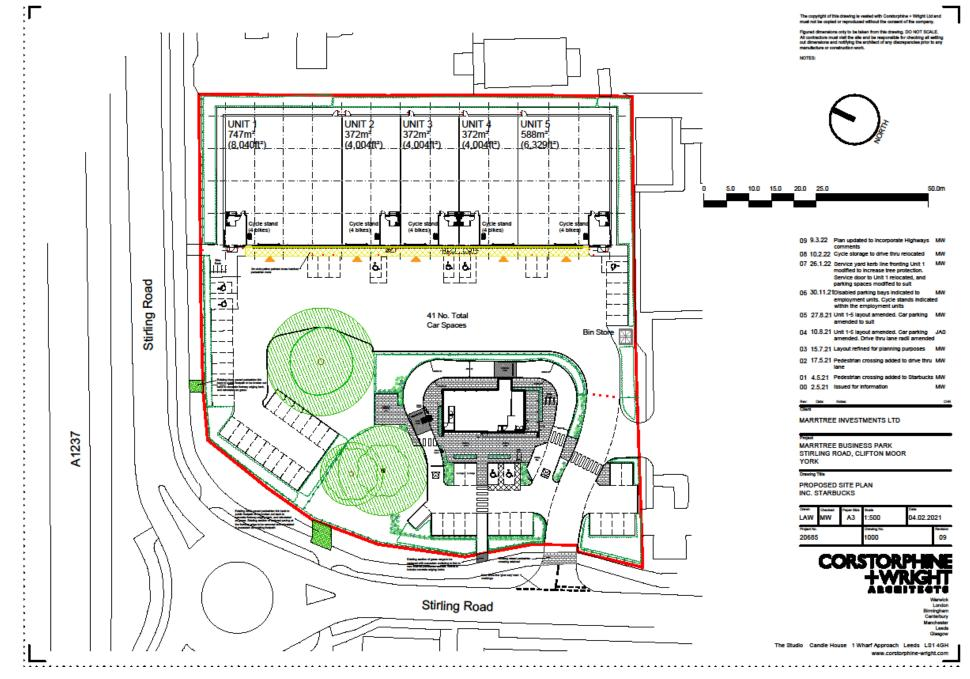


Area Planning Sub-Committee

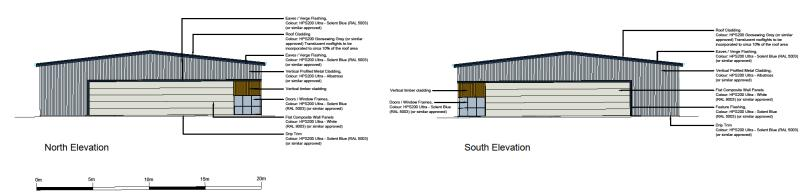
21/02220/FULM
Former B And M Stores site Stirling Road



The copyright of this drawing is vested with Conscription + Weight List and mark not be copied or espondated without the consent of the company. Faunce dimensions only to be taken non-this clausing, DOAT GALE. All constances must visit the site and to exepondate for checking all setting cut dimensions and motifying the architect of any discrepannies prior to any manufacture or construction work.







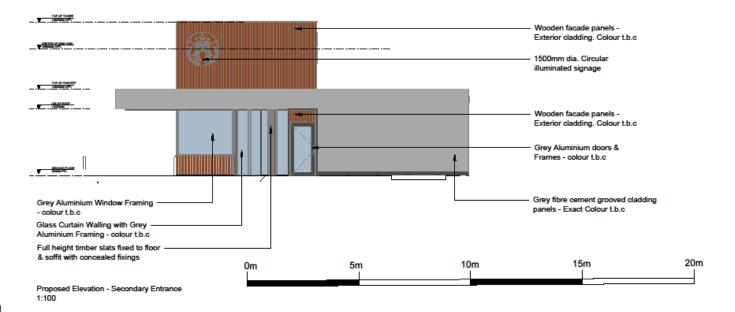
		econfigured unit	27.08.2021	MW	MV
		e with floor plans			
DESCRIPTION			DATE		
se of issue					
ΛN	NIINI	2			
_/\\\	INIIA	_			
					-
denn leven	atananta I i	and and			
uee inve	siments Li	mileu			
				_	_
	neen Deele				
	CIIIION MC	NOI .			
•					
ig Title					
osed GA	Elevations	3			
	Elevations	3			
osed GA	Elevations	3			
osed GA	Elevations		Date		
oosed GA s 1 - 5	Paper Size Sce		Date 12.04.2	021	
oosed GA s 1 - 5	Paper Size Scr A1 1:			021	
	Blevations an internal subdivine internal subdivine internal subdivine Pretiminary is DESCRIPTION see of Issue LAN rtree Invertiree Busing Road, k	Elevations amended to suit in informal subdivision. Unit dimensions revised in in Pretiminary sauce consciences. ANNING retree Investments Li ct trace Business Park ing Road, Cliffon Mc.	inflands abditivities Unit dimensions resided in the with floor plans Pretermany assue sconerrion and flanse LANNING rtree Investments Limited at tree flanses Park ing Road, Ciliton Moor k k	throater a mende to sell recording and at 27 d la 2021 threat authorized to sell recording and at 27 d la 2021 that recorded and at 2021 that recorded and at 2021 that recorded and at 2021 that the sell recorded and at 2021 three Investments Limited Extreme Business Park ring Road, Cittlen Moor (K	Decides a member to all reconfigured unit. 27 Jul 2021 Williams all addition. Unit directions netwick in the with free principal 13.0

CORSTORPHINE +WRIGHT

Tel. 0113 213 5656 www.corstorphine-wright.com

Figured dimensions only to be taken from this drawing, DO NOT SCALE. All contraction must visit the site and be responsible for checking all setting out dimensions and notifying the architect of any discrepancies prior to any resrulacture or construction work. 1500mm dia. Circular illuminated signage Glass Curtain Walling with Custom Sign - Drive through Grey Aluminium Framing illuminated colour t.b.c Grey Aluminium doors & Wooden facade panels -Exterior cladding. Colour t.b.c Frames - colour t.b.c Wooden facade panels 1500mm dia. Circular SPATING OF REAL PROPERTY. Exterior Cladding. illuminated signage Colour t.b.c Surface mounted Grey fibre cement grooved cladding illuminated sign panels - Exact Colour t.b.c TOP OF MAARET CENTRE OF WORDSHAK Wooden facade panels -Exterior Cladding. Colour t.b.c Grey fibre cement grooved cladding panels - Exact Colour t.b.c

Proposed Elevation - Main Entrance 1:100



The copyright of this drawing is wested with Constorphine + Whight Ltd and must not be copied or recroduced without the consent of the company.



Warwick London Birmingham Centerbury Manchester Leeds

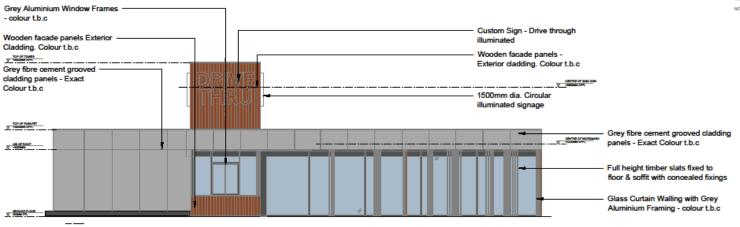
The Studio Candle House 1 Wharf Approach Leeds L814GH www.corstorphine-wright.com

The copyright of this drawing is vested with Constorphine + Wright Ltd an must not be copied or reproduced without the consent of the company.

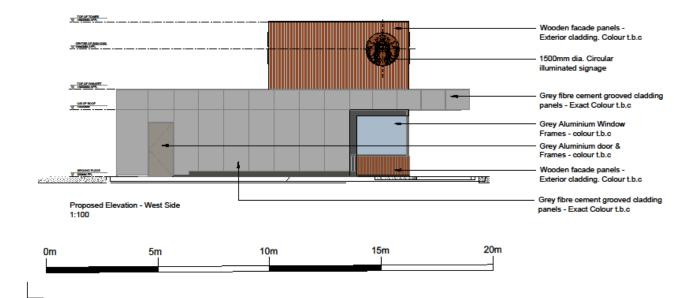
Figured dimensions only to be taken from this drawing, DO NOT SCALE.

All contractors must visit the alte and be responsible for checking all setting out dimensions and notifying the architect of any discrepancies prior to any manufacture or construction work.

MOTES:



Proposed Elevation - Order Point





Warwic Londo Birminghar Centerbur Mancheste Leed Glasgo

The Studio Candle House 1 Wharf Approach Leeds LS14GH www.corstorphine-wright.com